

OXFORD CITY

SCHOOL SYSTEM SNAPSHOT: 2020 EDITION* P.O. Box 7670 | Oxford, AL 36203 | (256) 241-3140

Superintendent

Dr. Jeff Goodwin

Board Members

Alex Davenport, Dr. Tony Bolton, Cristy C. Humphries, Marvin Jones, Karen Phillips, Pat Wayne Shaddix

By the Numbers

Ė	Schools ¹	7
	Students/ADM ²	4,035
×	Free & Reduced Lunch	55%
	Community Eligibility Program	38%
	Number of Route Buses ³	49
_	State-Funded Buses ⁴	100%
	Students Bused	2,573
Å	Full-Time Employees	537
••	Teachers	301
	Principals/ Assistant Principals	18
	Counselors	10
	Librarians	7
	Other Certified Employees	12
	Support Personnel	189

¹ Schools with enrollment, including Alternative and Career Technical Education



\$3,284,022

Cost of One Month's Operation 5

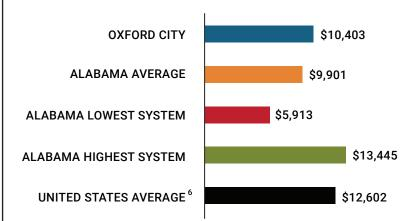


2.88

Number of Months Reserve Balance

Compare Your School System

Total Per-Pupil Expenditures (PPE)



Oxford City

Per Pupil Expenditures

Federal PPE Rank ______ 104
State PPE Rank ______ 94

Local PPE Rank _____14



Per Pupil Expenditures among 137 systems

OVERALL SYSTEM RANK 40

 $^{^{\}rm 2}$ Average Daily Membership

 $^{^{\}rm 3}$ Data collected in FY16 and used for FY18 funding

 $^{^{\}rm 4}$ Percent of school system bus fleet renewal eligible for state funding

 $^{^{\}rm 5}$ Calculation excludes Transportation Fleet Renewal and Public School Fund Capital Outlay

 $^{^{\}rm 6}$ 2017-2018 NEA Rankings of the States

School System Revenue

How was your school system funded?1

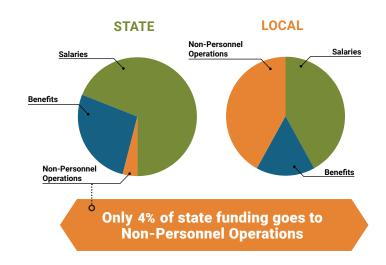


School System Spending

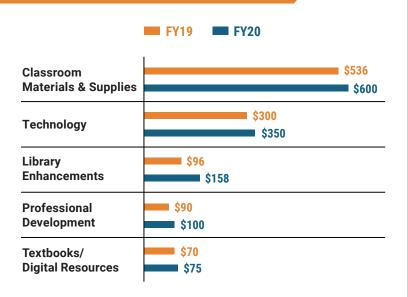
How did your school system spend state & local dollars?

	STATE SPENDING ^{2,3}	LOCAL SPENDING ²
Salaries	\$17,379,332	\$5,187,275
Benefits	\$6,845,922	\$1,919,717
Non-Personnel Operations	\$903,927	\$5,198,301
TOTAL	\$25,129,181	\$12,305,294

Revenues and expenditures may contain nominal variances



Instructional Support



Educational Advancement & Technology Fund



⁴These one-time supplemental funds may be used for repairs and deferred maintenance, classroom instructional supplies, insurance for facilities, transportation, technology and school safety measures.

System Debt

TOTAL DEBT⁵ **DEBT PER STUDENT** \$35,200,666 \$8,723

⁵The debt totals in system audit reports may differ due to audit adjustments



Sally Smith, J.D. **Executive Director**

Lissa Tucker, J.D. Director of Government Relations 43 South Jackson Street Montgomery, Alabama 36104

² Does not include debt service or capital outlay

³ Includes 10-mill match